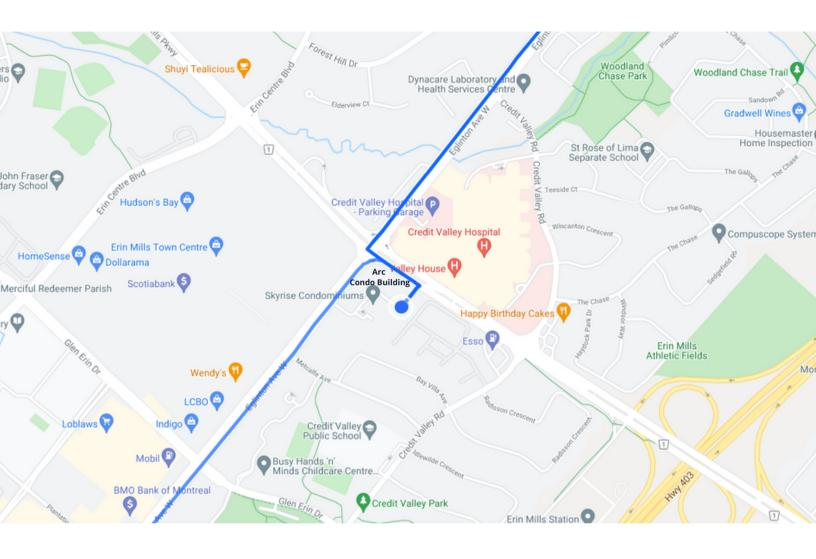
# Driving on Eglinton

ARC PHYSIO H





## **Driving Eastbound:**

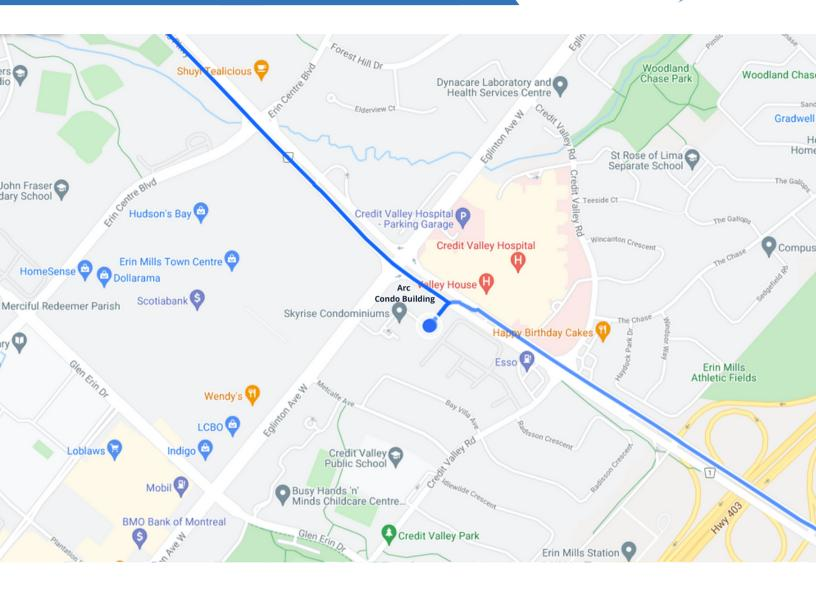
- 1. Turn right on Erin Mills
- 2. Turn right into the side entrance of the Arc Condo Buildings (before the Hospital Street Lights)

### **Driving Westbound:**

- 1. Turn left on Erin Mills & stay in the right lane
- 2. Turn right into the side entrance of the Arc Condo Buildings (before the Hospital Street Lights)

# Driving on Erin Mills

ARC PHYSIO HEALTH



### **Driving North:**

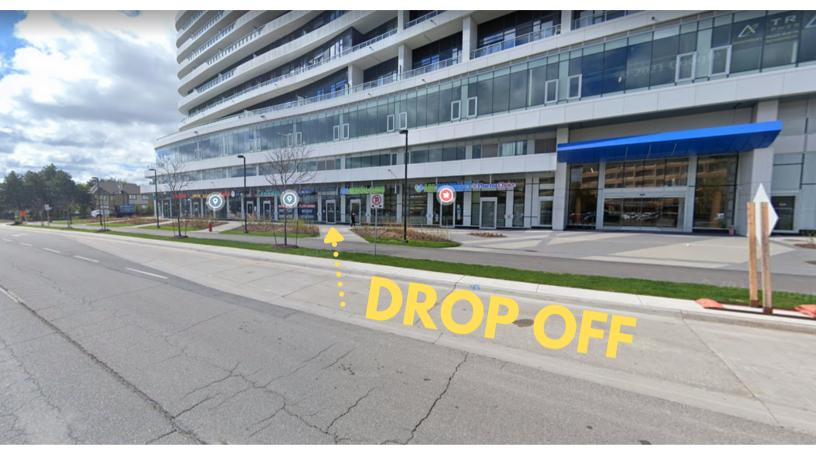
1. Immediately after the Hospital Street Lights, turn left into the side entrance of the Arc Condo Buildings

### **Driving South:**

1. Immediately after Eglinton, turn right into the side entrance of the Arc Condo Buildings

## Drop-Off Locations

## 1. In Front of the Clinic there is a shoulder along Erin Mills



### 2. On the side of the building, next to the dental clinic



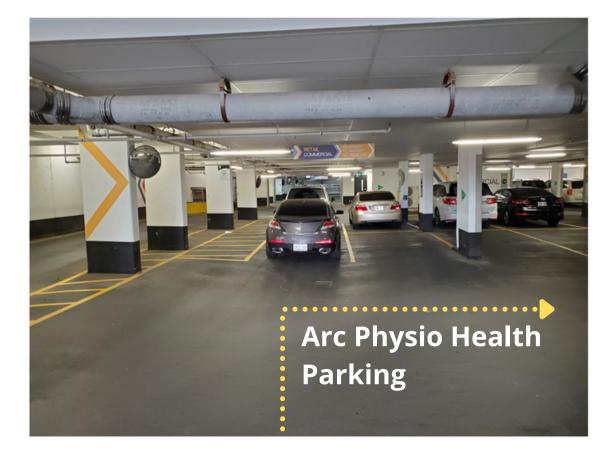
# **Parking Directions**

1. Enter Public Parking Garage straight ahead after turning in from Erin Mills Parkway


ARC PHYSIO

HEALTH






 Arc Physio Health has free designated parking for patients. Park in one of our spots, just look for our signs! Parking Spots #148-154





## 3. Locate Retail Commercial Exit



4. Exit building through the glass doors, continue walking to Unit 5 where you will see our sign!

